

Illustration similar, may vary depending on model

Please read and follow the operating instructions and safety information prior to initial operation.

Technical changes reserved!

Illustrations, functional steps, and technical data may deviate insignificantly due to continuous further developments.





The information contained in this document may alter at any time without prior notice. No part of this document may be copied or otherwise duplicated without prior written consent. All rights reserved. WilTec Wildanger Technik GmbH cannot be held liable for any possible mistakes in this operating man-

ual, nor in the diagrams and illustrations shown. Although WilTec Wildanger Technik GmbH has made every possible effort to ensure that this operating manual is complete, accurate, and up-to-date, errors cannot be ruled out entirely.

If you have found an error or wish to suggest an improvement, we look forward to hearing from you. Send us an e-mail to:

service@wiltec.info

or use our contact form:

https://www.wiltec.de/contacts/

The most recent version of this manual in several languages can be found in our online shop:

https://www.wiltec.de/docsearch

Our postal address is:

WilTec Wildanger Technik GmbH Königsbenden 12 52249 Eschweiler Germany

To return your goods for exchange, repair, or other purposes, please use the following address. Attention! To allow for a trouble-free complaint or return, it is important to contact our customer service team before returning your goods.

Retourenabteilung WilTec Wildanger Technik GmbH Königsbenden 28 52249 Eschweiler Germany

E-mail: **service@wiltec.info** Tel: +49 2403 55592–0 Fax: +49 2403 55592–15





Introduction

Thank you for choosing to purchase this quality product. To minimise the risk of injury, we ask you to always take some basic safety precautions when using this product. Please read this operating manual carefully and make sure that you understand it.

Keep these operation instructions in a safe place.


Safety instructions

- Before assembling and using the device, read the user's manual entirely. The use of the device will only be safe and effective if the device is assembled, maintained, and used properly. It is your responsibility to make sure that all persons using the device have previously been informed about the warnings and precaution measures.
- Before beginning a training programme, you should seek advice from your doctor to determine if there are physical or health reasons that would compromise your safety or the proper use of the device. Seeking medical advice is necessary if you take medicine that controls your heart rate, blood pressure, or cholesterol level.
- Pay attention to the signs that your body gives you. Improper or excessive training might be harmful for your health. Stop training in case you remark one of the following symptoms: pain, tightness in the chest, irregular heartbeat, extreme shortness of breath, numbness, dizziness, qualmishness. In that case, seek advice from your doctor before continuing your training programme.
- Keep children and domestic animals away from the device. The device may only be used by adults.
- Place the device onto a solid and flat surface and onto a cover sparing your floor or carpet. For safety reasons, there should be a free space of a minimum of 0.5 m around the device.
- Before using the device, check if all screws and nuts are well tightened.
- The device can only remain safe if it is checked for damages and/or wear and tear on regular basis.
- Only use the device according to the intended use. If detecting damaged parts during assembly or check or if hearing unusual noises from the inner parts of the device, stop its use. Do not use the device until the problem is solved.
- During the use of the device, do not wear clothes that might limit or prevent your movements.
- The device is not suitable for therapeutic use.
- When lifting or moving the device, be cautious not to hurt your back. Always apply an appropriate lifting technique and/or seek help.

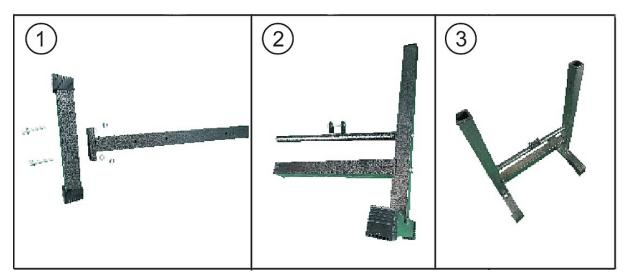


i


Scope of delivery




Assembly



toboli









Examples of use



Important Note:

Reproduction and any commercial use (of parts) of this operating manual, requires a written permission of WilTec Wildanger Technik GmbH.